Computer Graphics

- OpenGL -

Philipp Slusallek

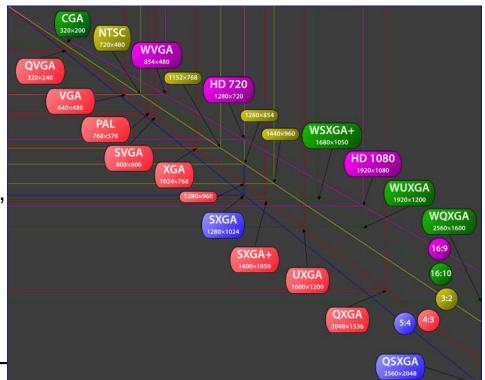
History

Graphics in the '80ies

- Framebuffer was a designated memory in RAM
- "HW": Set individual pixels directly via memory access
 - Peek & poke, getpixel & putpixel, ...
 - MDA ('81: text only but 720x350 resolution)
 - Letter code was index into bit pattern for each letter
 - CGA ('81: 160x200:

16 col w/ tricks; 320x200: 4 col; 640x200: 2 col)

- EGA ('85: 640x350: 16 from 64 col, CGA mode)
- VGA ('90: 640x480: 16 col @ table with 2^18 col, 320x200: 256 col)
- Everything done on CPU
 - Except for driving the display output



History (II)

• Today (Nvidia Volta Flagship, GV100)

- Discrete graphics card via high-speed link
 - e.g. PCIe-3.0 x16: 1-16 GB/s (PCIe 4.0 coming: 2x improvement)
- Autonomous, high performance GPU (more powerful than CPU)
 - 5376 SIMD processors
 - ~900 GB/s memory bandwidth (HBM2)
 - ~30 TFLOPS 16bit floats
 - ~15 TFLOPS single precision (SP)
 - ~7.5 TFLOPS double precision (DP)
 - 125 TFLOPS via 672 Tensor Cores for DL (4x4 matrix multiply)
 - Up to 16GB of local RAM plus virtual memory
- Performs all low-level tasks & a lot of high-level tasks
 - Clipping, rasterization, hidden surface removal, ...
 - Procedural geometry, shading, texturing, animation, simulation, ...
 - Video rendering, de- and encoding, deinterlacing, ...
 - Full programmability at several pipeline stages
 - Deep Learning: Training and Inference

History (III)

• Brief history of graphics APIs

- Initially every company had its own 3D-graphics API
- Many early standardization efforts
 - CORE, GKS/GKS-3D, PHIGS/PHIGS-PLUS, ...
- 1984: SGI's proprietary Graphics Library (GL / IrisGL)
 - 3D rendering, menus, input, events, text, $\dots \rightarrow$ "Naturally grown"

• OpenGL (1992)

- By Mark Segal & Kurt Akeley
 - Explicit design of a general vendor independent standard
- Close to hardware but hardware-independent \rightarrow Efficient
- Orthogonal design and extensible
 - Common interface from mobile phone to supercomputer
 - Only real alternative today to Microsoft's Direct3D
- OpenGL 3.0/3.2 (2008/2009), 4.0/4.1 (2010), ..., 4.6 (Jul'17)
 - Major redesign & cleanup, deprecated and removed functionality
 - Since Version 3.2: Profiles (core, compatibility, forward compatibility)
 - OpenCL, tesselation shaders, 64 bit variables, multi-viewpoint
 - 4.3: Compute shaders, adv. texture compression, ...
 - 4.5: Direct state access, compatibility to OGL ES3.1, ...

History (IV)

• Direct3D (Microsoft, Part of DirectX multimedia APIs)

- Started as *Reality Labs* by RenderMorphics, bought by MS
 - Strong SW focus
- First version in 1996, Retained & Immediate Mode API
- Played catch-up to OpenGL until Direct3D 6.0 (1998)
- Significantly advanced by close collaboration with HW vendors
- Largely feature parity since about 2008

Race to "Zero Driver Overhead"

- Started with initiative by game developers to have better control and avoid driver getting in their way, working with AMD since 2012
- Goals: Move API closer to HW, give better control, eliminate SW overhead, more direct state handling, better multithreading, ...
- OpenGL showed performance advantages in 4.3 and 4.4 (2012/13)
- AMD Mantle (2013) showing strong performance advantages
- Similar approach be Apple with Metal (2014 (iOS) & 2015 (OS X))
- DirectX 12 (Dec 2015) moved this into mainline gaming
- Cross-platform with Vulkan API (Khronos, 2016)
 - Much lower level, requires expert programmer, ... (not suited for teaching)
- Vulkan seems to become the way to go (not for teaching, though)

Introduction to OpenGL (II)

What is OpenGL?

- Cross-platform, low-level software API for graphics HW (GPUs)
- Controlled by Khronos (was Architecture Review Board (ARB))
- Only covers 2D/3D rendering
- Other APIs: Vulkan, MS Direct3D, Apple Metal
 - Related GUI APIs \rightarrow X Window, MS Windows GDI, QT, GTK, Apple, ...
- Was focused on *immediate mode* operation
 - As opposed to retained mode operation (storage of scene data)
 - Thin hardware abstraction layer almost direct access to HW
 - Points, lines, triangles as base primitives
- Today more efficient batch processing (immediate mode is gone)
 - Vertex arrays and buffer objects (controlled by app, but stored on GPU)
 - Vulkan: More of this: prevalidated buffers created by CPU threads
- Network-transparent protocol
 - GLX-Protocol X Window extension
 - Only in X11 environment!, now deprecated

Related APIs and Languages

- glsl (necessary, released in sync with OpenGL, \rightarrow later)
 - The OpenGL shading language; defines programmable aspects
- OpenGL ES (3.2)
 - Embedded subset (used on most mobile devices)
 - Being better aligned with OpenGL (subset)
- EGL (GLX, WGL, AGL/CGL)
 - Glue library to windowing systems, EGL becoming standard now

• OpenCL (2.2)

- Open Computing Language: Many-core computing
- Cross-platform version of Nvidia's CUDA
- SPIR-V as a generic assembler format for GPUs

• WebGL (2.0)

- In the browser, based on OpenGL ES 3.0

GUI-Toolkits

- QT: QtGLWidget class, Gtk: GtkGLExt widget
- SDL: Simple DirectMedia Layer (more modern, w/ audio etc)
- GLUT (OpenGL Utility Toolkit, older but still useful)

Additional Infos

Just a few selected items (not complete)

Books

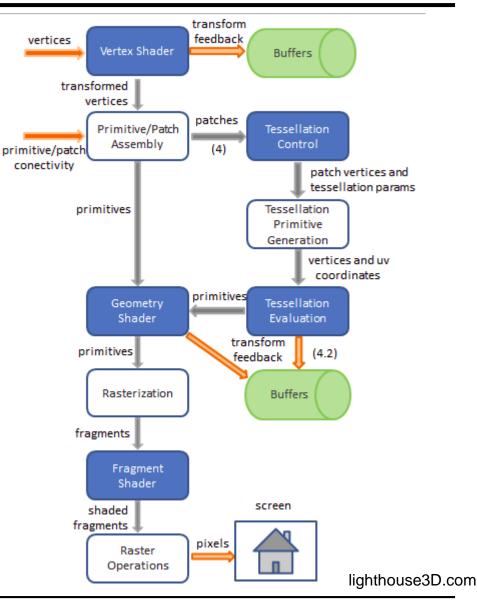
- Real-Time Rendering, Fourth Edition
 - By Tomas Akenine-Moller, Eric Haines, Naty Hoffman, et al.
 - Advanced Techniques
- Learning Modern 3D Graphics Programming (Jason L. McKesson)
 - <u>http://alfonse.bitbucket.org/oldtut</u>
- OpenGL SuperBible (7th edition, OGL 4.5)

Tutorials

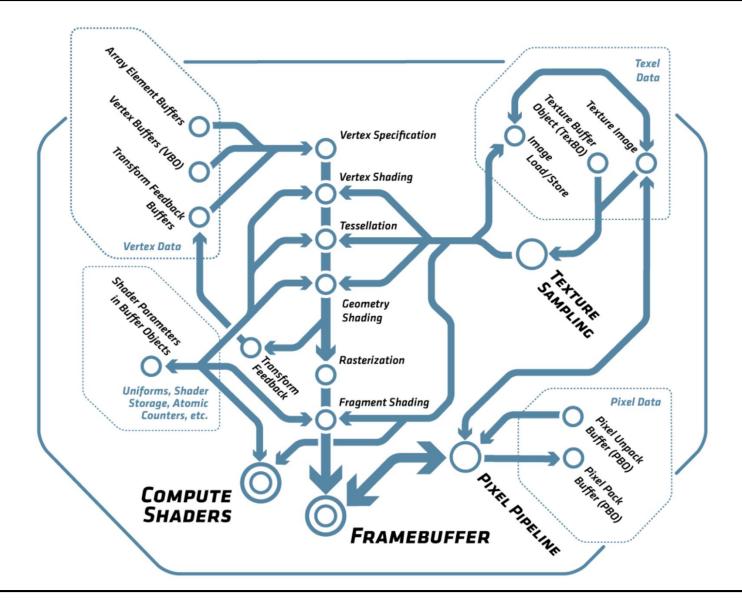
- Lighthouse3D: http://www.lighthouse3d.com
- WebGL
 - WebGL PlayGround: <u>http://webglplayground.net/</u>
 - Try out WebGL directly in the Web-Browser

Modern OpenGL Pipeline

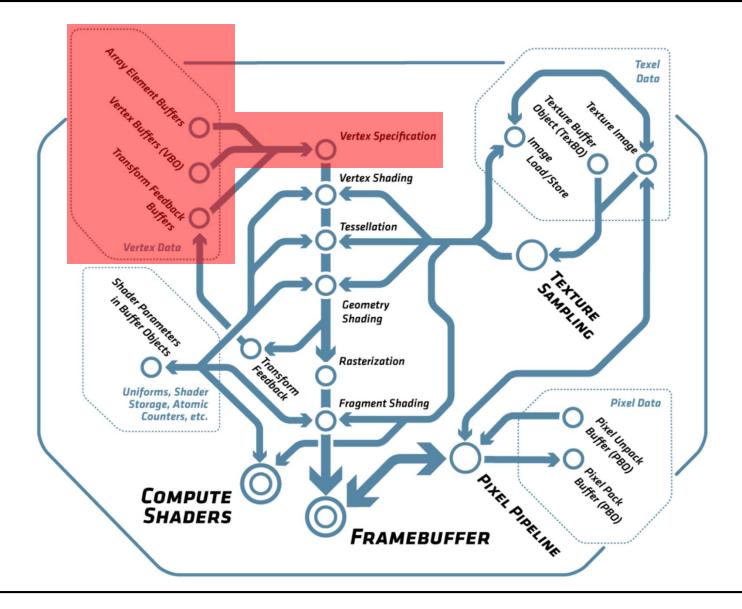
(Not looking at pixel input and output)



Complete OpenGL Pipeline (4.5)



Complete OpenGL Pipeline (4.5)



OpenGL Rendering

OpenGL draws primitives

- Primitive types: points, lines, and triangles
- Drawing subject to selectable modes (w/ their state) and shaders
- Commands: Set modes, change parameters, send primitives
 - Data (parameters) is bound when call is made (even for arrays)
- OpenGL contexts encapsulate the state
 - Created, deleted, and changed by windowing system
- Window system also controls display of frame buffer content
 - E.g. gamma correction tables, bit depth, etc.

Frame buffers

- Default frame buffer (configured by window system, displayed)
- Plus arbitrary number of application created frame buffers

Specifying Primitives

Geometric primitives

- Defined by vertices and their attributes
- Vertices processed individually, all in the same way and in order
 - Until primitive assembly and rasterization
 - Clipping may change primitives (add/delete)

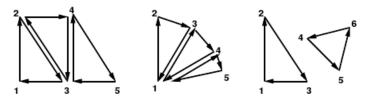
Providing Data Through Vertex Arrays

- Each vertex consists of the position and N attribute slots
- glEnable/DisableVertexAttribArray(slot)
 - Enable use of array for specific slot (geometry always in slot 0)
 - Fixed static value can be specified via glVertexAttrib(slot, ...)
- glVertexAttribPointer(slot, size, type, normalized, stride, data)
 - Slot defines which attribute is specified
 - Size specifies number of components (1D, 2D, 3D, 4D, BGRA)
 - Type data type in the array
 - Byte, short, int, float, half, double (+ unsigned integers)
 - *Stride* specifies the distance in bytes between two elements
 - Data points to the array data
 - Normalized defines how integer data is converted to float

Primitive Types

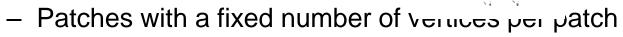
Modes for Vertex Arrays

- Points
- Lines: Strips (connected), Loops (closed), Lines (separate)
- Triangle: Strips (shared common edge), Fans (shared first vertex), Triangles (separate)



Advanced geometry types

- With adjacency: Additional vertices around a primitive
 - Lines, Line Strips, Triangles, TriangleStrips



• Must be used with tesselation shaders

Specifying Primitives

Drawing from Vertex Array

- glDrawArrays(mode, first, count)
 - Sends *count* vertices starting from *first* index
- glMultiDrawArrays(mode, first[], count[], elements)
 - Same but executes *elements* times by iterating through *first* and *count*
- glDrawElements (mode, count, type, indices[])
 - Indexes into vertex arrays via array of *indices* of given *type* (int, short, etc.)
- glMultiDrawElements (mode, count[], type, indices[][], elements)
 - Similar to MultiDrawArrays() but with indices
- glDrawArraysInstanced(mode, first, count, elements)
 - Calls glDrawArrays *elements* times, incrementing a shader variable *instanceID* for each instance. Shader may have different transform each
- glDrawElementsInstanced(mode, count, type, indices[], elements)
 - As expected ...
- Main issue reducing the number of API calls to draw a scene
- Several other & more efficient draw calls available and being designed as extensions

Buffers

• Buffers store data on the server (GPU) side

- glGenBuffers(n, out bufferIds[]), glDeleteBuffers(...)
 - Allocates and deletes buffer objects
- Types of BufferBindings

Target name Purpose		Described in section(s)		
ARRAY_BUFFER	Vertex attributes	2.9.6		
COPY_READ_BUFFER	Buffer copy source	2.9.5		
COPY_WRITE_BUFFER	Buffer copy destination	2.9.5		
DRAW_INDIRECT_BUFFER	Indirect command arguments	2.9.8		
ELEMENT_ARRAY_BUFFER	Vertex array indices	2.9.7		
PIXEL_PACK_BUFFER	Pixel read target	4.3.1, 6.1		
PIXEL_UNPACK_BUFFER	Texture data source	3.7		
TEXTURE_BUFFER	Texture data buffer	3.8.7		
TRANSFORM_FEEDBACK_BUFFER	Transform feedback buffer	2.17		
UNIFORM_BUFFER	Uniform block storage	2.11.7		

• glBindBuffers(target, bufferld)

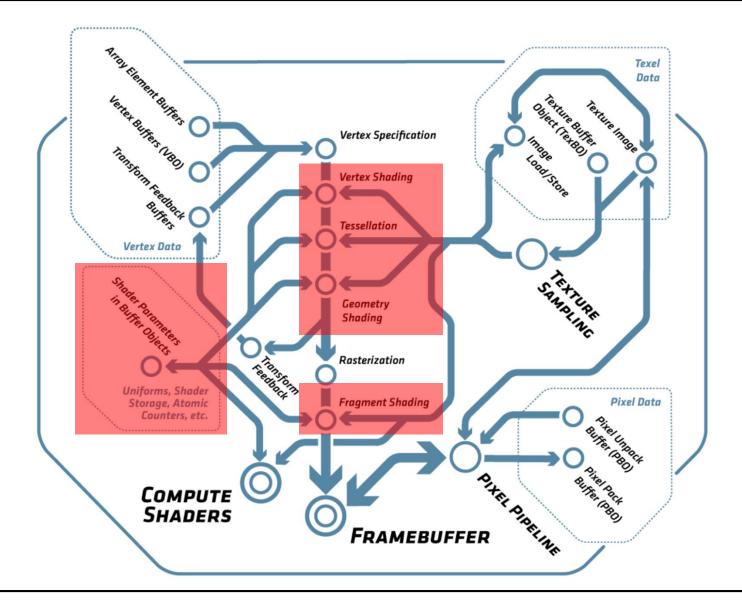
Table 2.8: Buffer object binding targets.

- Binds a buffer object (with or without data) to a specific target
- glBufferData(target, size, data, usage)
 - Assigns data to a buffer object (and allocates memory for it)
 - Usage provides hints how the data may be used in future
- glMapBuffer<Range>(target, <offset, length,> access)
 - Maps/Copies (a range of) the buffer to address space of the client
 - Must glUnmapBuffer() before use of buffer in OpenGL
 - May use copy or mapping of virtual memory

Using Buffers

- All drawing calls and glVertexAttribPointer use the currently bound (if any) buffer
 - ARRAY_BUFFER for the vertex data
 - ELEMENT_ARRAY_BUFFER for the index data
 - All data (pointers) are interpreted as integers that provide offsets into these buffers (so are typically zero)
- A complete set of buffer objects for all slots can be specified with a Vertex Array Object (VAO)
 - glGenVertexArrays(), glDeleteVertexArray()
 - BindVertexArray(array)
 - For setup:
 - Bind all necessary buffers glBindVertexArray()
 - Specify the vertex formats glVertexAttribPointer()
 - Binding a VAO later sets up all buffers in the VAO simultaneously
 - Draw calls can use all associated buffers immediately

Complete OpenGL Pipeline (4.5)

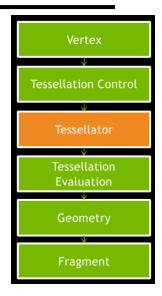


Shaders

- Shaders compute what gets rendered
 - Draw commands just provide input for shaders
- Shaders Stages communicate via interfaces
- Vertex Shaders
 - Are executed for each vertex passed to OpenGL
 - Receives "uniform" parameters for the shader
 - "Attributes" for each vertex (see above)
 - Writes to a set of "varyings" variables
 - Output is rasterized, interpolated and forms "fragments"
 - The output of a vertex shader can also be recorded (in app)

Fragment Shader

- Are executed for every pixel covered by a primitive
 - Receive the interpolated (e.g. across triangle) varying variables
 - Outputs color, depth, other data (to eventually go into frame buffers)
- Writing to buffers is still subject to per-fragment operations



Shaders (II)

Geometry Shader

- Are executed for every *primitive* that has been assembled
 - Receive an array of vertices (including adjacent vertices, if given)
- Output primitives of a specific type
 - Generate new primitives by writing to all attribute variables and issuing a EmitVertex() call
 - Plus potentially an EndPrimitive() to start a new primitive

Tesselation Control/Evaluation Shader

- Advanced topic
- Can only be used with Patch primitive
- Control: Determines the parameters of tesselation
- Fixed function stage does the tesselation
- Evaluation Shader: generates and outputs new primitives

Programming shaders is discussed separately

Shaders (III)

- Shaders specify the programmable parts of a pipeline
- Different Types of shaders
 - Must be compiled, combined into a "program", and linked
- glGenShader(type)
 - Create a shader object for a shader of the given type
- glShaderSource(shader, ...)
 - Stores shader source code in the object
- glCompileShader(shader)
 - Compiles the shader object
- glShaderBinary(...)
 - Loads a precompiled shader in some internal format
- glGenProgram()
 - Creates a new shader program
- glAttachShader(program, shader)
 - Attaches a shader to a program
- glLinkProgram(program) & glValidateProgram(program)
 - Sets up the interfaces between the shader stages
- glUseProgram(program)
 - Preparea shader and use it for subsequent drawing calls

Shaders (IV)

- New in OpenGL4.1: Program Pipeline Object
 - Encapsulates a preconfigured pipeline of shaders
- glGenProgramPipeline(), glDeleteProgramPipeline()
 - Allocates and deallocates such objects
- glBindProgramPipeline(id)
 - Activates the pipeline for draw commands and other operation
- glUseProgramStages(pipeline, stages, program)
 - Binds the program to the indicated shader stages of the pipeline
 - Program must be linked as "separable" (a la "shared library", DLL)
 - Special rules apply to handling input/output variables of shaders
- glGetProgramBinary(...)
 - Obtains back a compiled and linked program as a binary object
- glProgramBinary(...)
 - Loads a shader binary into an allocated program object
 - Must have been created on same/"compatible" HW/SW

Shaders (V)

Shaders have uniform parameters (instance variables)

- May be set to change shader behavior (diffuse color, matrix, ...)
 - May be allocated in blocks, stored in a uniform buffer (on the GPU)
- glGetUniformLocation(program, name)
 - Returns the slot used for a specific named shader variable
 - Can be used to pass data to the shader through glVertexAttribPointer()
- glUniform*(location, ...)
 - Changes that parameter value
- Per-vertex data can be send to a program by:
 - Applications do not necessarily know the shader in advance
 - glGetActiveAttribute(program, index, ...)
 - Returns information about the attribute at given index
 - Name, type, size of the specified attribute at "index"
 - glGetAttribLocation(program, name)
 - Returns the slot used for a specific named shader variable
 - Use to send vertex data to the shader through glVertexAttribPointer()
 - glBindAttribLocation(program, index, name)
 - Assigns the given index to the named attribute
 - Used by next linking process.
 - Binding of names to locations can also be specified in shader code

Shaders (VI): Example

Shader Variables

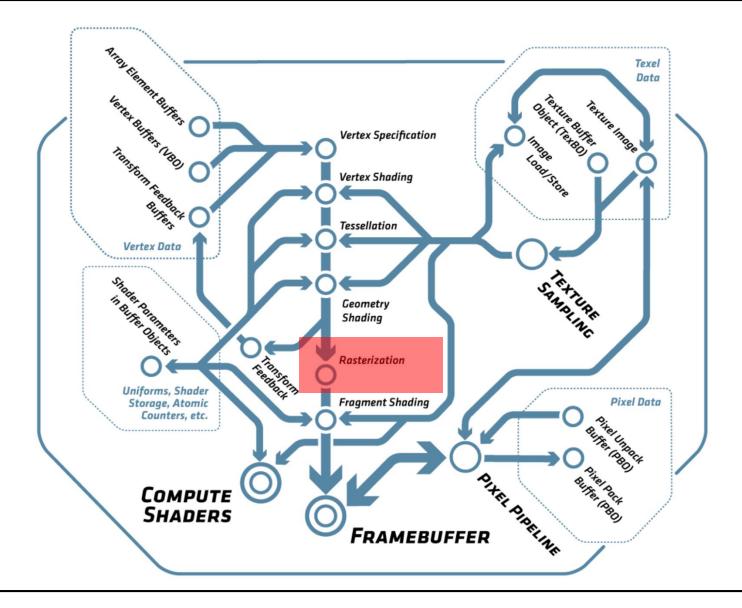
```
uniform float specIntensity;
uniform vec4 specColor;
uniform vec4 colors[3];
```

Access from OpenGL application

```
GLint loc1, loc2, loc3;
float specIntensity = 0.98;
float sc[4] = {0.8,0.8,0.8,1.0};
float colors[12] = {0.4,0.4,0.8,1.0, 0.2,0.2,0.4,1.0,
    0.1,0.1,0.1,1.0};
```

```
loc1 = glGetUniformLocation(program, "specIntensity");
glUniform1f(loc1, specIntensity);
loc2 = glGetUniformLocation(program, "specColor");
glUniform4fv(loc2, 1, sc);
loc3 = glGetUniformLocation(program, "colors");
glUniform4fv(loc3, 3, colors);
```

Complete OpenGL Pipeline (4.5)



Rasterization

Rasterization: Generating *fragments* from *primitives*

- For every covered pixel
 - And potentially many subpixels "samples" within a pixel
- Computes fragment data by interpolation over triangle
 - All attributes and Z/depth
 - At center (centroid) or at true sample position
 - Can be perspectively correct (smooth) or linear in image space

Different rasterization approaches

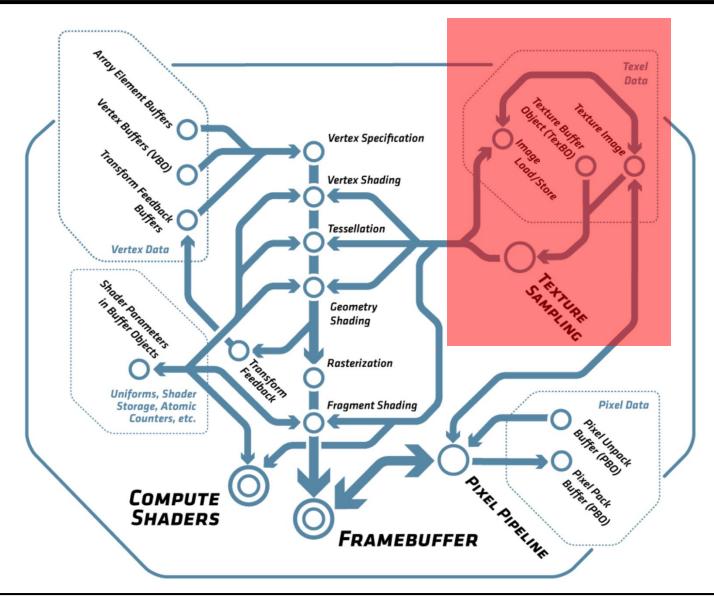
- For points, lines, and triangles (see spec)
- Backface culling of triangles
 - Must be first enabled by glEnable(GL_CULL_FACE)
 - glFrontFace(dir)
 - Defines which triangles are front facing CLW/CCW (in screen space)
 - glCullFace(mode)
 - Defines which triangles are culled: FRONT, BACK, both

Rasterization (II)

Strict ordering

- Primitives are rasterized as they proceed through the pipeline
 - But pipeline may actually consist of multiple parallel HW pipelines
- Results must be as if rasterized in order as send by application
 - Requires synchronization between HW pipelines
 - Complicates scalability in HW

Complete OpenGL Pipeline (4.5)



Texturing

Generating a new texture object

– glGenTexture(count, &texture)

• Each shader can have up N "textures image units" (128)

Selected with glActiveTexture(GL_TEXTURE0 + i)

Binding of texture objects to a unit

- glBindTexture(target, texture)
 - Target: one of
 - TEXTURE_1D, TEXTURE_2D, TEXTURE_3D, TEXTURE_1D_ARRAY, TEXTURE_2D_ARRAY, TEXTURE_RECTANGLE, TEXTURE_BUFFER, TEXTURE_CUBE_MAP, TEXTURE_2D_MULTISAMPLE, and TEXTURE_2D_MULTISAMPLE_ARRAY

Assignment to shader "sampler" variable with

- idx= GlGetUniformLocation(prog, name)
- glUniform1i(idx, texture)

How textures are used is solely the job of the shader

Specifying a Texture

Definition of Layout in Memory

- glPixelStore(param_name, value)
 - See table below for which parameters define the layout

Defining texture data

- glTexImage3D(target, level, internal_fmt, w, h, d, 0, format, type, data)
- glTexImage2D(target, level, internal_fmt, w, h, 0, format, type, data)
- glTexImage1D(target, level, internal_fmt, w, 0, format, type, data)
- *SubImage*: (Re-)define only a part of the texture at given offset
 - · level: Mipmaps, array index, or face of a cubemap
 - internal_fmt: One of many formats for storing texture internally
 - w, h, d: width, height, depth; (0 for border width, which must be zero)
 - format, type: see below
- Copying texture data to a GL from buffer
 - glCopyTex(Sub)Image{1, 2, 3}D(target, level, internal_fmt, ...)
 - Copy from the frame buffer bound to GL_READ_FRAMEBUFFER
- Also
 - Compressed and multisampled formats
 - Rendering directly from texels in a buffer: glTexBuffer()

Texture Types, Formats, Layouts

Parameter Name	Туре	Initial Value	Valid Range
UNPACK_SWAP_BYTES	boolean	FALSE	TRUE/FALSE
UNPACK_LSB_FIRST	boolean	FALSE	TRUE/FALSE
UNPACK_ROW_LENGTH	integer	0	$[0, \infty)$
UNPACK_SKIP_ROWS	integer	0	$[0, \infty)$
UNPACK_SKIP_PIXELS	integer	0	$[0, \infty)$
UNPACK_ALI GNMENT	integer	4	1,2,4,8
UNPACK_IMAGE_HEIGHT	integer	0	$[0, \infty)$
UNPACK_SKIP_IMAGES	integer	0	$[0, \infty)$

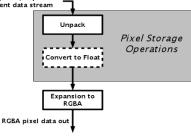
Image layout in user memory (PixelStore)

Format Name	Element Meaning and Order	Target Buffer	
STENCIL_INDEX	Stencil Index	Stencil	
DEPTH_COMPONENT	Depth	Depth	
DEPTH_STENCIL	Depth and Stencil Index	Depth and Stencil	
RED	R	Color	
GREEN	G	Color	
BLUE	В	Color	
RG	R, G	Color	
RGB	R, G, B	Color	
RGBA	R, G, B, A	Color	
BGR	B, G, R	Color	
BGRA	B, G, R, A	Color	
RED_INTEGER	iR	Color	
GREEN_INTEGER	iG	Color	
BLUE_INTEGER	iB	Color	
RG_INTEGER	iR, iG	Color	
RGB_INTEGER	iR, iG, iB	Color	
RGBA_INTEGER	iR, iG, iB, iA	Color	
BGR_INTEGER	iB, iG, iR	Color	
BGRA_INTEGER	iB, iG, iR, iA	Color	

Texture data *format* in user memory (incomplete)

type Parameter	Corresponding	Special
Token Name	GL Data Type	Interpretation
UNSIGNED_BYTE	ubyte	No
BYTE	byte	No
UNSIGNED_SHORT	ushort	No
SHORT	short	No
UNSIGNED_INT	uint	No
INT	int	No
HALF_FLOAT	half	No
FLOAT	float	No
UNSIGNED_BYTE_3_3_2	ubyte	Yes
UNSIGNED_BYTE_2_3_3_REV	ubyte	Yes
UNSIGNED_SHORT_5_6_5	ushort	Yes
UNSIGNED_SHORT_5_6_5_REV	ushort	Yes
UNSIGNED_SHORT_4_4_4	ushort	Yes
UNSIGNED_SHORT_4_4_4_REV	ushort	Yes
UNSIGNED_SHORT_5_5_5_1	ushort	Yes
UNSIGNED_SHORT_1_5_5_REV	ushort	Yes
UNSIGNED_INT_8_8_8_8	uint	Yes
UNSIGNED_INT_8_8_8_REV	uint	Yes
UNSIGNED_INT_10_10_10_2	uint	Yes
UNSIGNED_INT_2_10_10_REV	uint	Yes
UNSIGNED_INT_24_8	uint	Yes
UNSIGNED_INT_10F_11F_11F_REV	uint	Yes
UNSIGNED_INT_5_9_9_REV	uint	Yes
FLOAT_32_UNSIGNED_INT_24_8_REV	n/a	Yes

byte, short, int, float, or packed _____ pixel component data stream



Texture data *type* in user memory (incomplete)

Texture Types, Formats, Layouts

Sized	Base	R	G	В	A	Shared
Internal Format	Internal Format	bits	bits	bits	bits	bits
RG8_SNORM	RG	s8	s8			
RG16	RG	16	16			Ĵ.
RG16_SNORM	RG	s16	s16			1
R3_G3_B2	RGB	3	3	2		
RGB4	RGB	4	4	4		1
RGB5	RGB	5	5	5		
RGB565	RGB	5	6	5		
RGB8	RGB	8	8	8		-
RGB8_SNORM	RGB	s8	s8	s8		1
RGB10	RGB	10	10	10		
RGB12	RGB	12	12	12		
RGB16	RGB	16	16	16		1
RGB16_SNORM	RGB	s16	s16	s16		Ì.
RGBA2	RGBA	2	2	2	2	62.
RGBA4	RGBA	4	4	4	4	1
RGB5_A1	RGBA	5	5	5	1	
RGBA8	RGBA	8	8	8	8	
RGBA8_SNORM	RGBA	s8	s8	s8	s8	1
RGB10_A2	RGBA	10	10	10	2	
RGB10_A2UI	RGBA	ui10	ui10	ui10	ui2	62
RGBA12	RGBA	12	12	12	12	1
RGBA16	RGBA	16	16	16	16	
RGBA16_SNORM	RGBA	s16	s16	s16	s16	62
SRGB8	RGB	8	8	8		
SRGB8_ALPHA8	RGBA	8	8	8	8	
R16F	RED	f16				
RG16F	RG	f16	f16			1
RGB16F	RGB	f16	f16	f16		
RGBA16F	RGBA	f16	f16	f16	f16	
R32F	RED	f32				1
RG32F	RG	f32	f32			
RGB32F	RGB	f32	f32	f32		
RGBA32F	RGBA	f32	f32	f32	f32	
R11F G11F B10F	RGB	f11	f11	f10		1

Texture Parameters & Objects

Changed via

glTexParam*(target, param_name, value)

Type of parameters

- Wrap-mode in s, t, r: clamp (edge/border), repeat, mirror (alternately)
- Min_Filter: NEAREST, LINEAR, NEAREST_MIPMAP_NEAREST, to LINEAR_MIPMAP_LINEAR
- Mag_Filter: NEAREST, LINEAR
- LOD/Mipmap parameter
- Compare function for Z comparison (depth texture only)

But see Texture Sampler on next slide

Texture Samplers

• New in OpenGL 4.X

- Two aspects of a texture: The data and how it is to be used
- Previously a texture object specified both
- Better reuse if they can be separated

Texture Sampler

- Specify how the texture data (in a texture Object) should be used
- Single Sampler can be attached to many units

Allocate new/delete texture Sampler

– glGenSampler(...), glDeleteSampler()

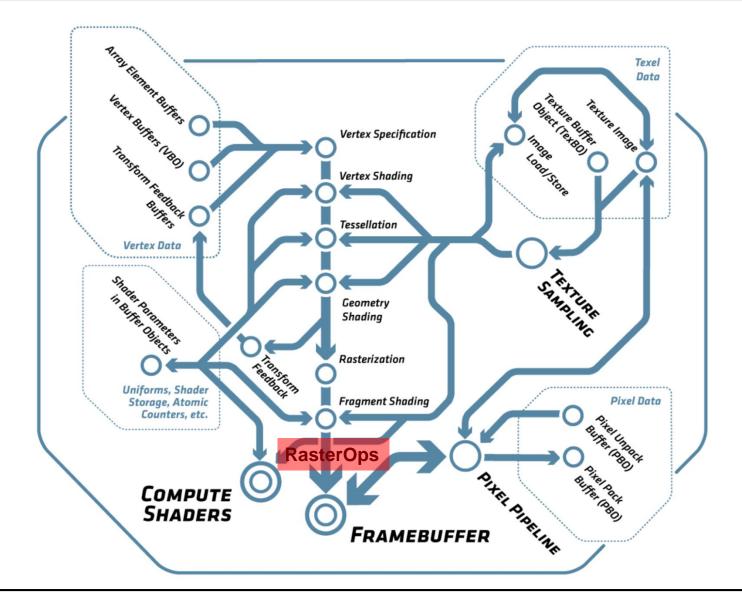
Bind a Sampler to a Texture

- glBindSampler(unit, sampler)
- Its parameters supersedes those of the texture object

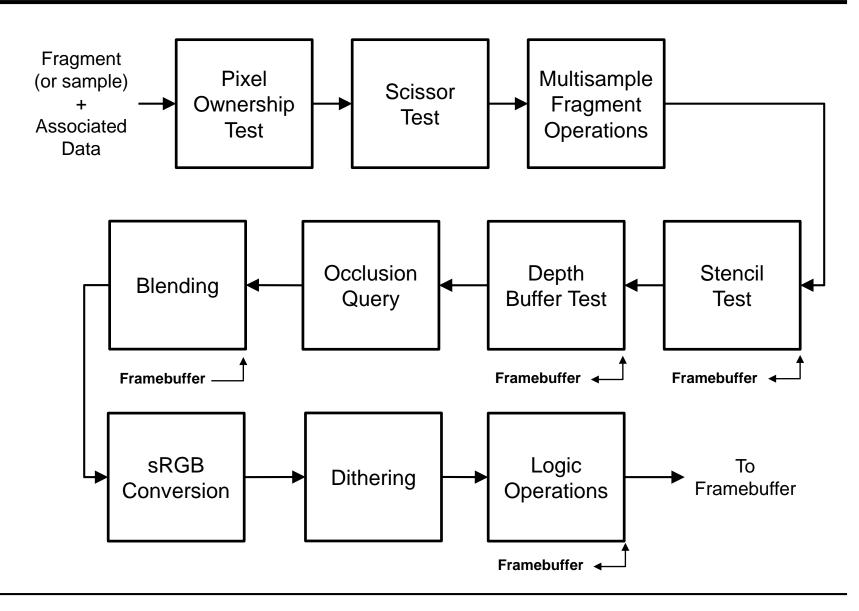
Specify Sampler parameters

- glSamplerParameter(...)
- Defines: Wrap mode, Filter, LOD, depth comparison

Complete OpenGL Pipeline (4.5)



Per-Fragment Operations



Per-Fragment Operations

- Consists of multiple steps
- Pixel ownership test (internal)
 - Does the pixel belong to this window (might be covered)
- Scissor test
 - Is the pixel within a box defined by glScissor(I, b, r, t)
- Multi-sample Fragment Operations
 - Merge the information of sub-samples in a pixel into a final value
 - Includes an "alpha test" (binary transparency)
 - Ignores (sub-)fragments with an alpha value below some threshold
- Stencil Operation (see below)
- Depth Buffer Test
 - Tests if the fragment z value passes the depth stored at the pixel
- Occlusion Query (see below)
- Blend operations (see below)
 - Merge fragments with content of the frame buffer

Stencil and Depth Test

Function

- Compares value stored in stencil buffer for fragment/pixel
- If test fails, fragment is discarded
- Finally, applies operation based on three possible tests
 - sfail: Stencil tests failed
 - *dfail*: Stencil test passed, but depth test failed
 - dpass: Stencil and depth test passed
- E.g. used for ShadowVolume algorithms

Specification

- glStencilFunc(enum func, int ref, uint mask)
 - func: ALWAYS, NEVER, LESS, LEQUAL, GEQUAL, GREATER, NOTEQUAL
 - ref: reference value
 - mask: ANDed with both stencil and reference value before comparison
- glStencilOp(sfail, dfail, dpass)
 - Operations: KEEP, ZERO, REPLACE, INC, DEC, INVERT, INCR_WRAP, DEC_WRAP

Depth Test

- Comparison to the per-pixel value stored in depth buffer
- glDepthFunc(func)
 - Compares fragment z with with content of depth buffer (func: same as stencil)
 - If test passes, overwrites old depth value with fragment depth

Fragment Tests

• Fragment tests (like stencil and Z)

- Require per pixel read operations (high bandwidth)
- May require per pixel write operations
 - Read-Modify-Write operations can be expensive (but cached in tiles)
 - Again synchronization issues with multiple pipelines
- Tests occur late in the pipeline
- Might have spend significant processing on the data already
 - Should perform tests earlier without violating OpenGL semantics
 - Often can be conservatively pulled forward to right after rasterization
 - E.g. Some form of hierarchical Z-buffer (often called "Early-Z-test")

Occlusion culling (e.g. ViewFrustum Culling)

- Must be done at application level (not in HW on GPU)
 - Replicated visibility computation in the application (mostly coarse)
 - Avoids bandwidth to graphics engine completely, but uses CPU
- Early Z test after rasterization
 - Can cull fragments if known to be occluded (some addition cost)
 - Best if rendering is front-to-back

Occlusion Queries

Counting the number of passed depth tests

- Generate Counters: glGenQueries(int n, int* ids)
- Wrap drawing calls in glBeginQuery(id)/glEndQuery(id)
- Can later query the value with glGetQueryiv()
- Use for conditional rendering
 - Wrap drawing calls that should be omitted if OC fails in:
 - glBeginConditionalRender(), glEndConditionalRender()
 - Will be skipped if OC failed (no fragments passed the depth test)
 - Can specify what happens if OC not ready yet (wait, draw)
 - Can be used to do (limited) frustum culling on the GPU

Blending

- Merging fragment and frame buffer pixel
 - Weighted combination of source (S, fragment) and destination (D, frame buffer pixel)
 - E.g. used for semi transparent rendering (ordered in depth!)

• Specifying the blend equation, function, and constant

- glBlendEquation{,Separate}(mode {,alpha_mode})
- glBlendFunc{,Separate}(src, dst {,alpha_src, alpha_dst})
- glBlendColor(red, green ,blue, alpha) specifies constant C
- Separate allows to set blending separately for color/alpha

Mode	RGB Components	Alpha Component
FUNC_ADD	$R = R_s * S_r + R_d * D_r$	$A = A_s * S_a + A_d * D_a$
	$G = G_s * S_g + G_d * D_g$	
	$B = B_s * S_b + B_d * D_b$	
FUNC_SUBTRACT	$R = R_s * S_r - R_d * D_r$	$A = A_s * S_a - A_d * D_a$
	$G = G_s * S_g - G_d * D_g$	
	$B = B_s * S_b - B_d * D_b$	
FUNC_REVERSE_SUBTRACT	$R = R_d * D_r - R_s * S_r$	$A = A_d * D_a - A_s * S_a$
	$G = G_d * D_g - G_s * S_g$	
	$B = B_d * D_b - B_s * S_b$	
MIN	$R = \min(R_s, R_d)$	$A = \min(A_s, A_d)$
	$G = \min(G_s, G_d)$	
	$B = \min(B_s, B_d)$	
MAX	$R = \max(R_s, R_d)$	$A = \max(A_s, A_d)$
	$G = \max(G_s, G_d)$	
	$B = \max(B_s, B_d)$	

 S_i and D_i are the weights from blend functions \rightarrow

Function	RGB Blend Factors	Alpha Blend Factor
	(S_r, S_g, S_b) or (D_r, D_g, D_b)	S_a or D_a
ZERO	(0,0,0)	0
ONE	(1,1,1)	1
SRC_COLOR	(R_{s}, G_{s}, B_{s})	A_s
ONE_MINUS_SRC_COLOR	$(1, 1, 1) - (R_s, G_s, B_s)$	$1 - A_s$
DST_COLOR	(R_d, G_d, B_d)	A_d
ONE_MINUS_DST_COLOR	$(1, 1, 1) - (R_d, G_d, B_d)$	$1 - A_d$
SRC_ALPHA	(A_s, A_s, A_s)	A_s
ONE_MINUS_SRC_ALPHA	$(1, 1, 1) - (A_s, A_s, A_s)$	$1 - A_s$
DST_ALPHA	(A_d, A_d, A_d)	A_d
ONE_MINUS_DST_ALPHA	$(1, 1, 1) - (A_d, A_d, A_d)$	$1 - A_d$
CONSTANT_COLOR	(R_c, G_c, B_c)	A_c
ONE_MINUS_CONSTANT_COLOR	$(1, 1, 1) - (R_c, G_c, B_c)$	$1 - A_c$
CONSTANT_ALPHA	(A_c, A_c, A_c)	A_c
ONE_MINUS_CONSTANT_ALPHA	$(1,1,1) - (A_c, A_c, A_c)$	$1 - A_c$
SRC_ALPHA_SATURATE	$(f, f, f)^2$	1

sRGB, Dithering, Logic Ops

sRGB conversion

- Performed if the frame buffer is specified to be in sRGB
 - Non-linear mapping with overall gamma ~ 1/2.2 (with linear base)
 - Inverse conversion used for input from textures in sRGB format

Dithering

- Round each color component
 - Round to either the larger or smaller representable value
 - Decision based only on pixel position (rounding bias)
- Trades color resolution versus spatial resolution
 - Eye averages over neighboring pixels anyway
- glEnable/Disable(GL_DITHER)

Logic Ops

- Combine fragment (s) and frame buffer pixel (d) with logic operation
 - glLogicOp(op)

Argument value	Operation	
CLEAR	0	
AND	$s \wedge d$	
AND_REVERSE	$s \land \neg d$	
COPY	5	
AND_INVERTED	$\neg s \land d$	
NOOP	d	
XOR	$s \operatorname{xor} d$	
OR	$s \lor d$	
NOR	$\neg(s \lor d)$	
EQUIV	$\neg(s \text{ xor } d)$	
INVERT	$\neg d$	
OR_REVERSE	$s \vee \neg d$	
COPY_INVERTED	$\neg s$	
OR_INVERTED	$\neg s \lor d$	
NAND	$\neg (s \land d)$	
SET	all 1's	

OpenGL and Frame Buffers

OpenGL system frame buffers

- Provide memory for storing data for every pixel
 - Color and optionally: depth (Z), stencil, window-id, and others
- Format must be fixed before windows are opened
 - Window-System specific: glXGetFBConfigs()

Color buffers

- RGBA (RGB+Alpha)
 - Alpha stores transparency/coverage information
 - Today often 8/8/8(/8) bits (10 bit becoming more popular)
 - Recent GPUs also support 16 bit fix and 16/24/32 bit float components
- Double buffering option (back- and front buffer)
 - Animations: draw into back, display front
 - No flashing or tearing artifacts when swapped between frames
 - Swap buffers during vertical retrace (glXSwapBuffers()) or asap.
 - New monitors support "Adaptive Sync" to send FB when ready (w/ limits)
 - No longer limited to fixed frame rate; extensions even allow controlled timing
- Stereo option (possibly quad buffered)
 - Left and right buffers (also with DB), e.g. for two projectors
 - Requires support from GUI

OpenGL and Frame Buffers

Depth/Z buffer

- Stores depth/Z coordinate of visible geometry per pixel
- Used for occlusion test (Z-test)

Stencil buffer

- Small integer variable per pixel
- Used for masking fragment operations
- Write operations based on fragment tests
 - Set/increment/decrement variable

Application-defined frame buffers

- Application can define any number of additional pixel buffer objects
- And bind them to frame buffer objects

Draw Buffers

• Specifying which buffer to render to

- glDrawBuffer(enum buffer)
- glDrawBuffers(int size, enum* buffers)
 - All drawing operation will be directed to the indicated buffers

• Enabling specific color planes

- glColorMask(bool r, g, b, a)
- glColorMask(uint r, g, b, a)
- glDepthMask(bool mask)
- glStencilMask{,Separate}(mask)
- Clearing the Buffer
 - glClear(mask)
 - With combination of COLOR_BUFFER_BIT, DEPTH_BUFFER_BIT, and STENCIL_BUFFER_BIT
 - glClearColor(r, g, b, a), glClearDepth(depth), glClearStencil(int s)
 - Specifies the color to set the buffer when performing a clear
 - Must be extremely efficient as it touches all pixel but does nothing useful (special HW in the memory path for this)

Symbolic	Front	Front	Back	Back
Constant	Left	Right	Left	Right
NONE				
FRONT_LEFT	•			
FRONT_RIGHT		•		
BACK_LEFT			•	
BACK_RIGHT				•
FRONT	•	•		
BACK			•	•
LEFT	•		•	
RIGHT		•		•
FRONT_AND_BACK	•	•	•	•

For default framebuffers

Symbolic Constant	Meaning
NONE	No buffer
COLOR_ATTACHMENTi (see caption)	Output fragment color to image attached at color attachment point <i>i</i>

For app defined frame buffers

Frame buffer & Render buffer

- Definition
 - Render buffer: Memory for color, stencil, or depth buffer
 - Frame buffer: A combination of the above
- Generate/delete own RenderBuffer object
 - glGenRenderBuffer (int n, int* ids), glDeleteRenderBuffers(n, ids)
- Binding
 - glBindRenderBuffer(GL_RENDERBUFFER, id)
- Allocate memory for a Renderbuffer
 - glRenderBufferStorage(GL_RENDERBUFFER, format, w,h)
- Generate/delete a new Framebuffer object
 - glGenFramebuffers(int n, int* ids) glDeleteFramebuffers(n, ids)
- Bind a Framebuffer object for rendering
 - glBindFramebuffer(fb_target, fb_id)
 - fb_target == GL_DRAW_FRAMEBUFFER/GL_READ_FRAMEBUFFER
 - Framebuffer will be used for drawing into or reading from it
 - Default frame buffer has id == 0

Framebuffer Attachment

- Attaching a render buffer to a frame buffer
 - glFramebufferRenderbuffer(fb_target, attach, rb_target, rb_id)
 - attach: GL_{COLOR, DEPTH, STENCIL, DEPTH_STENCIL}_ATTACHMENT
 - fb_target: GL_{DRAW, READ}_FRAMEBUFFER
 - rb_target: GL_RENDERBUFFER

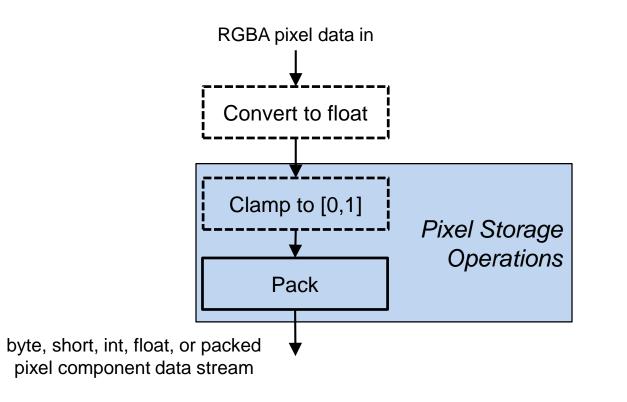
Attaching a texture to a frame buffer

- glFramebufferTexture(fb_target, attach, texture_id, level)
 - Level: Mipmaplevel, side of a cube, z-layer in 3D texture
- Undefined behavior results if
 - A texture is bound for an active frame buffer and to a texture unit
 - A texture is bound for reading and writing in a copy operation

Reading Pixels Back

Reading from the framebuffer

- glReadPixels(x, y, w, h, format, type, data)
- Reads from the framebuffer bound to GL_READ_FRAMEBUFFER



Special Functions

- glFlush()
 - Makes sure that all previous commands get send to the GPU
- glFinish()
 - Waits until all previous commands have executed
- sync= glFenceSync(cond, 0)
 - Send a sync command in the pipeline
 - cond = SYNC_GPU_COMMANDS_COMPLETE
 - Creates sync object that can later be waited upon with
- glClientWaitSync(sync, flags, timeout)
- glWaitSync(sync, flags, timeout)
 - Waits in the client or the server
 - Wait in the server is more efficient as commands can already be sent
- glHint(target, hint)
 - Allows to tell OpenGL what quality we would like to see
- glGet*(...)
 - Querying the state of OpenGL

OpenGL Guaranties

Non Guaranties

- Many rules as how things must be rendered
- No exact rule for implementation of graphics operations
 - Such as number of bits, coverage by a primitive, etc.
- Different implementations can differ on a per-pixel basis

Invariants

- Invariants within an implementation
 - Same output when given the same input
 - Fragment values are independent of
- Content of frame buffer
- Active color buffer, ...
 - Independence of parameter values (e.g. for stencil / blending)
- No invariance when switching options on and off
 - E.g. depth test, stencil, texturing, ...
 - On-screen versus off-screen buffers