# Realistic Image Synthesis

- Lightcuts -

Philipp Slusallek Karol Myszkowski

## Goals of Lightcuts

- Efficient, accurate complex illumination
- In realistic and complex environments



Environment map lighting & indirect Time 111s



Textured area lights & indirect Time 98s

(640x480, Anti-aliased, Glossy materials)

### Motivation

#### Hierarchies in Global Illumination

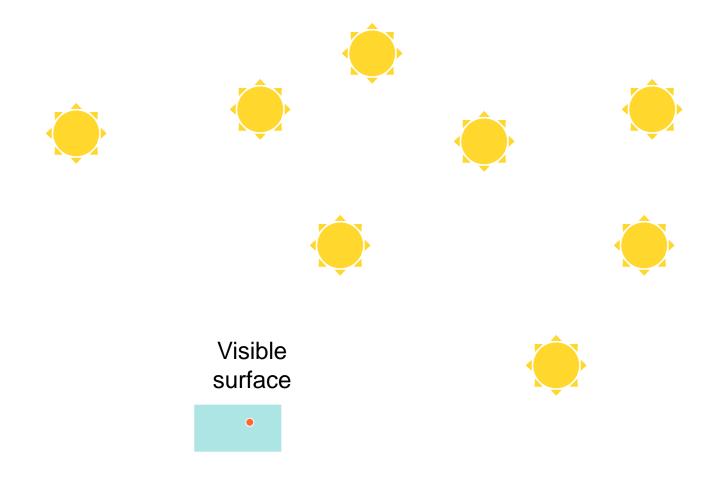
- Only used in FE methods so far
- Can greatly improved performance
  - Take advantage of 1/N² power fall-off
  - Group together light from distant objects & handles it together
  - Can reduce computational complexity from O(N²) to O(N)

### Question: How to use them in MC-style algorithms

- Key idea: sample points generated from lights and from camera
- Could group them hierarchically, if generated in advance
- Would handle illumination of a group as one sample
- Allows adaptive/progressive refinement
- Key issues:
  - How to group: Must have criteria for grouping (e.g. by "similarity")
  - When to refine: Must have an efficient "oracle"

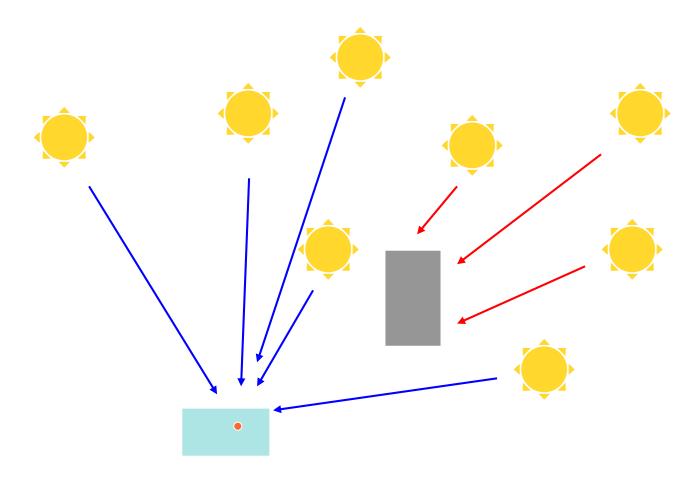
## Lightcuts Problem

### Many light samples



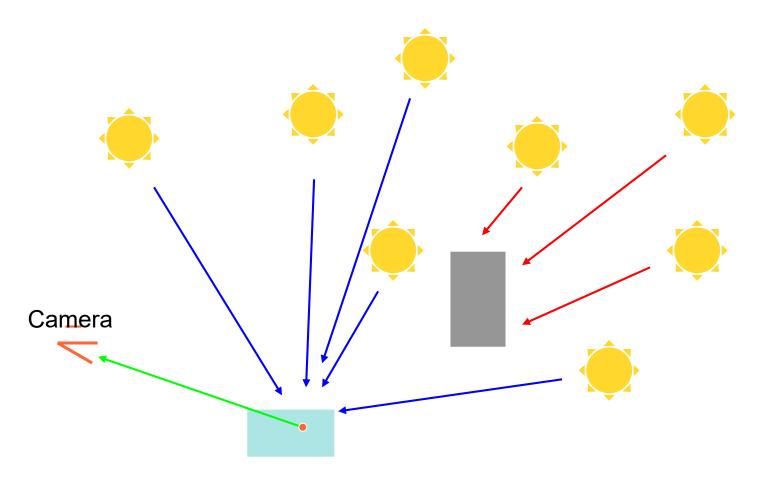
## Lightcuts Problem

### Complex visibility



# Lightcuts Problem

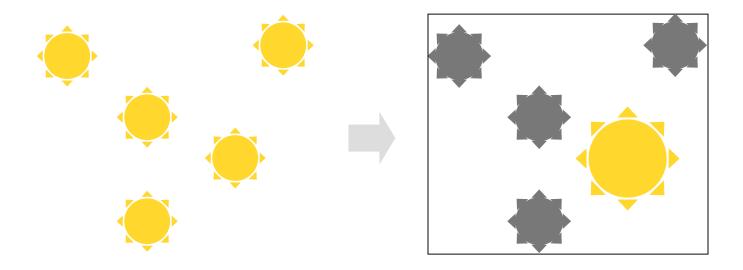
Material properties with complex reflection



## **Key Concepts**

### Light Cluster

 Approximate many lights by a single brighter light (the representative light)



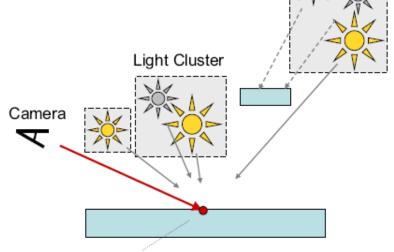
# Clustering of Light Samples

### Sources of (many) light samples

- Point lights
- Sampled area lights
- Sampled HDR environment lighting
- Generated secondary lighting samples (VPLs in IGI)

#### General idea

- Group light samples into binary tree
- Leafs are the input light samples
- Inner nodes combine illumination from their children
  - Choose a representative location from among children
  - Combine and bound attributes
- Illumination uses a cut through the tree
  - · Adaptively combines far away lights into one
  - Samples the integral evenly given bounds on power contribution, solid angle, visibility, and angular falloff



Light Cluster

## Criteria for Clustering

#### Contribution from a cluster

- Given terms for material (M), geometry (G), visibility (V) and the intensity (I) of the (clustered) child light samples
- Illumination from the cluster is then given as

$$L_C = \sum_{i \in C} M_i(x_i, \omega_o) G_i(x_i) V_i(x_i) I_i$$

### Approximation

 However, this is too costly and is approximated as by a representative light sample j

$$\tilde{L}_C \approx M_j(x_j, \omega_o)G_j(x_j)V_j(x_j)\tilde{I}_j$$
  $\tilde{I}_j = \sum_{i \in C} I_i$ 

- All properties are taken from representative, except light intensity
- Create a full cluster up to a single root node

#### Issue

Must have some way to bound the error of the approximation

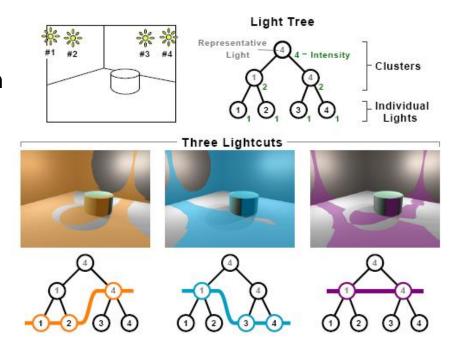
## **Building the Light Tree**

- Lights are split into types: Omni, oriented, and directional lights
  - Build a tree for each (but conceptually one big tree)
  - Directional lights are handled as point lights on a unit sphere
- Each cluster stores
  - Links to two children
  - Representative light (randomly chosen among children, ~ intensity)
  - Total intensity I<sub>C</sub> (sum over all children)
  - Axis aligned bounding box
  - Oriented bounding cone (for oriented lights)
- Greedy bottom up build:
  - In each step create cluster that minimizes total cost
- Cost model:  $I_C(\alpha_C^2 + c^2(1 \cos \beta_C)^2)$ 
  - $\alpha_C$ : Diagonal length of bounding box
  - $\beta_C$ : Half angle of bounding cone (of light directions)
  - c: Constant for relative scaling of spatial/directional data
    - Set to half the scenes Bbox for oriented lights, zero otherwise

## Choosing a Cut

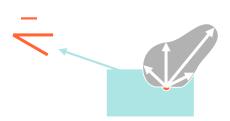
### General Approach

- Set the cut to be the root node
- Choose the node from the cut with worst error
- Refine this node
  - Replacing it with its two children
- Terminate if relative error is below 1%
  - Can be computed because we have approximated illumination due to existing cut
  - Criterion due to Weber's law
    - Relative perception
  - In the paper they use 2% without artifacts

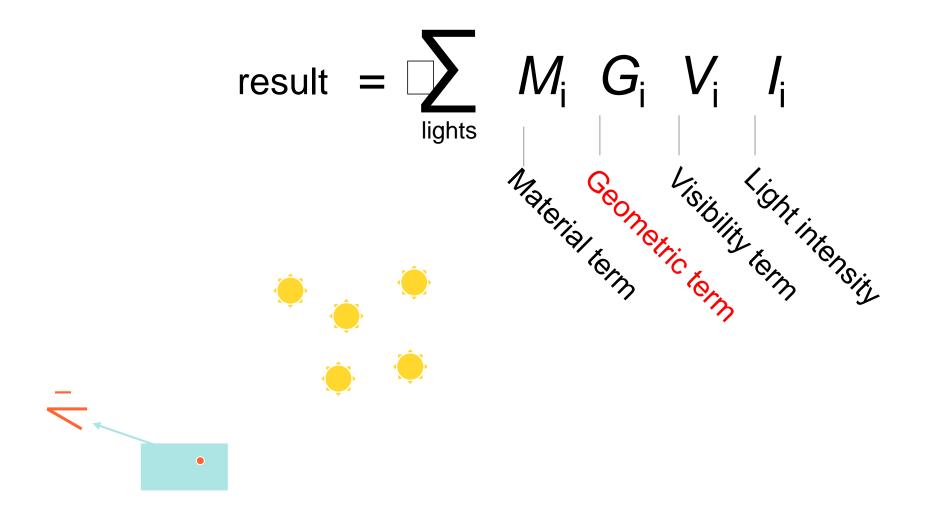


## Illumination Equation

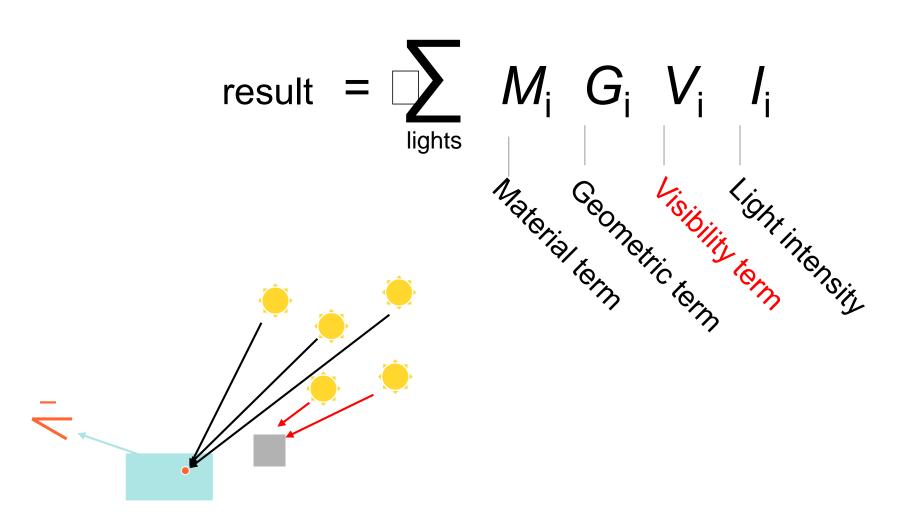
result = 
$$M_i$$
  $G_i$   $V_i$   $I_i$ 
 $M_{aterial}$   $G_{eom}$   $V_{isibility}$   $I_{error}$ 
 $I_{error}$ 
 $I_{error}$ 
 $I_{error}$ 



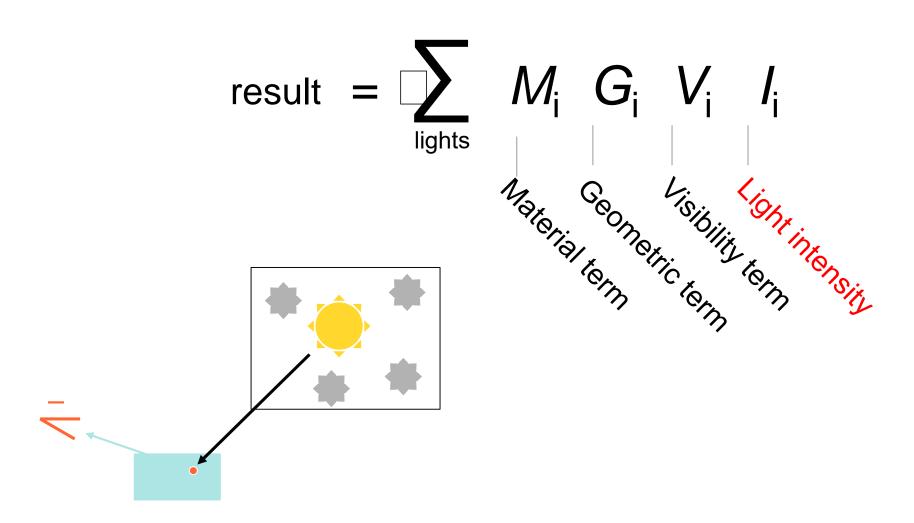
## Illumination Equation



## Illumination Equation

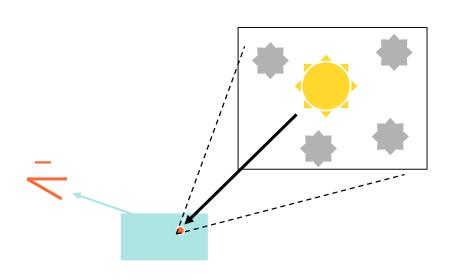


## Cluster Approximation



### Cluster Error Bound

error 
$$\leq M_{ub}G_{ub}V_{ub}\sum_{\text{lights}}I_i$$



#### **Bound each term**

- Visibility <= 1 (trivial)</p>
- Intensity is known
- Bound material and geometric terms using cluster bounding volume






Kitchen, 388K polygons, 4608 lights (72 area sources)









Kitchen, 388K polygons, 4608 lights (72 area sources)

### **Combined Illumination**



Lightcuts 128s 4 608 Lights (Area lights only)



Lightcuts 290s 59 672 Lights (Area + Sun/sky + Indirect)

### **Combined Illumination**



Lightcuts 128s 4 608 Lights (Area lights only) Avg. 259 shadow rays / pixel



Lightcuts 290s
59 672 Lights
(Area + Sun/sky + Indirect)
Avg. 478 shadow rays / pixel
(only 54 to area lights)

# **Extended Versions of Lightcuts**

#### Reconstruction Cuts

- Operates in image space
- Starts Lightcuts at coarse pixel grid
- Interpolates either colors or lighting info, or resamples
- Refines pixel grid where necessary (based on material, shadow info)

### Multi-Dimensional Lightcuts

- Realizes that antialiasing, motion blur, etc. require many samples per pixel
  - Inefficient if Lightcut is recomputed for each of them
- Instead build hierarchy of pixel samples and VPLs
  - Needs clever error bounds
- Traverse simultaneously, subdividing either cut based on cost function